



# MATREX

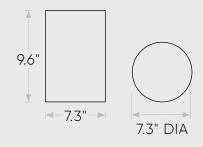


SINGLE DUAL SURFACE TWIST CLUSTER




#### $\mathsf{M}$ A T R E X





Revolutionary compact design delivering exceptional performance






### MATREX

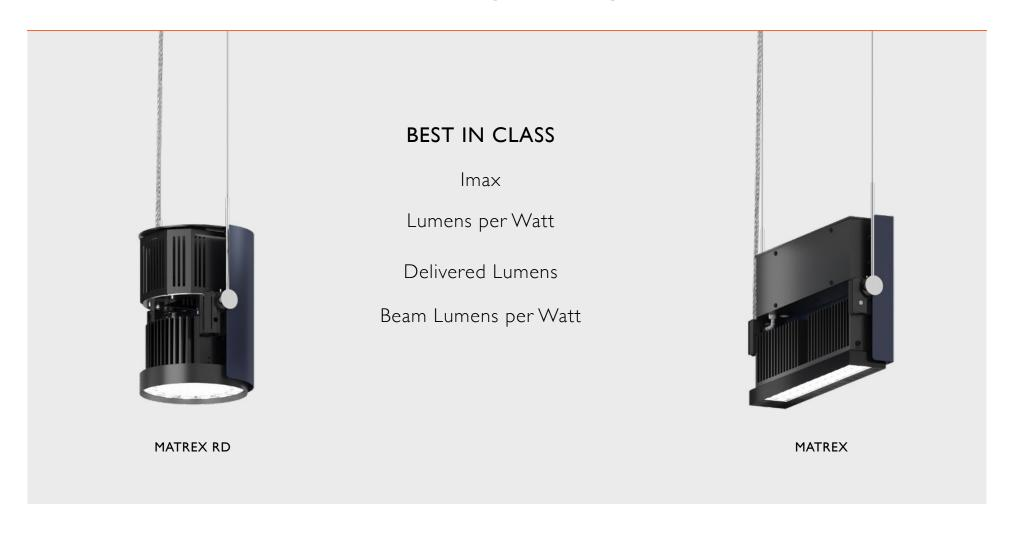
Our unique cooling mechanism features an invisible heatsink which contributes to the minimalistic design and delivers cutting edge performance.

Suspension points originate from the sides allowing for unobstructed uplight.

#### MATREX FORM FACTOR




#### MATREX PERFORMANCE DATA





#### MATREX **BEAM ANGLES**



#### MATREX SNOOT OPTIONS



Effective for controlling light spill and reducing glare by shielding the viewing angle of the light source.

#### MATREX **FEATURES**

#### CRI

80 or 90

#### CCT

2700K, 3000K, 3500K, 4000K

#### **DIMMING**

0-10V 1.0%

0-10V 0.1%

**DALI 1.0%** 

DALI 0.1%

#### DMX

Remote eldoLED driver with enclosure option available

#### **EMERGENCY SYSTEM**

Integral with driver in canopy

#### L70

Estimated L70 @25C° (77F°): >171,000hrs.





SINGLE DUAL 2 HEADED CLUSTER

#### MATREX **DMX**



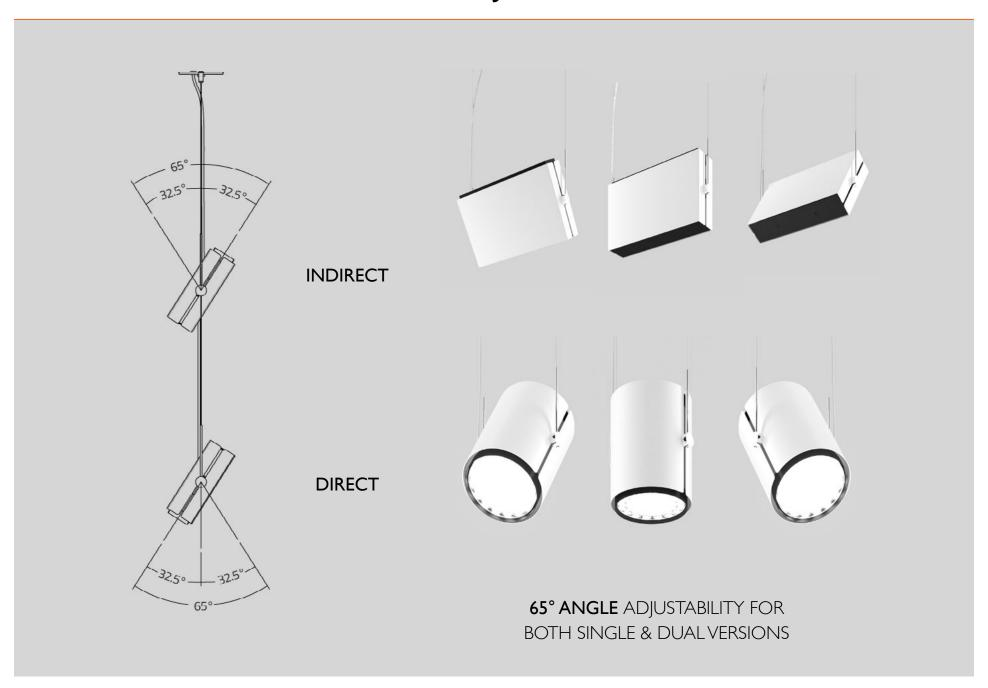


### MATREX



MATREX DUAL


### MATREX **ADJUSTABILITY**



#### MATREX & MATREX RD LIGHT DIRECTION



#### MATREX DUAL & MATREX RD DUAL LIGHT DIRECTION




#### MATREX CANOPY OPTIONS






#### MATREX



MATREX DUAL

### MATREX **SINGLE**




#### MATREX **RD**




MATREX RD MATREX RD DUAL

#### MATREX **RD**



MATREX RD DUAL

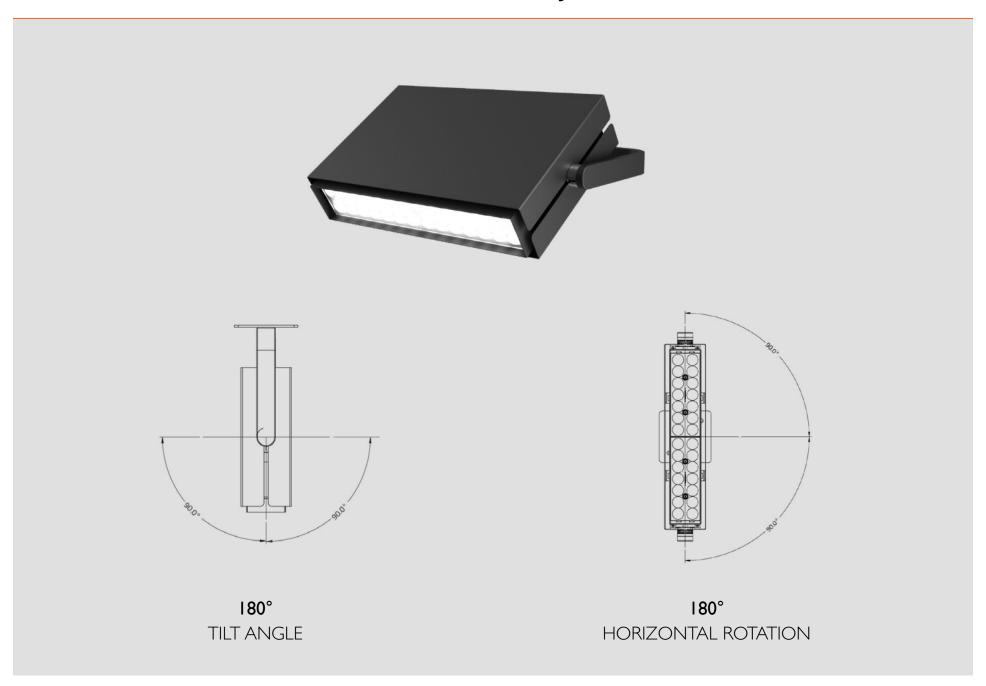
### MATREX RD DUAL



#### MATREX **SINGLE SURFACE**



## MATREX SURFACE **ADJUSTABILITY**



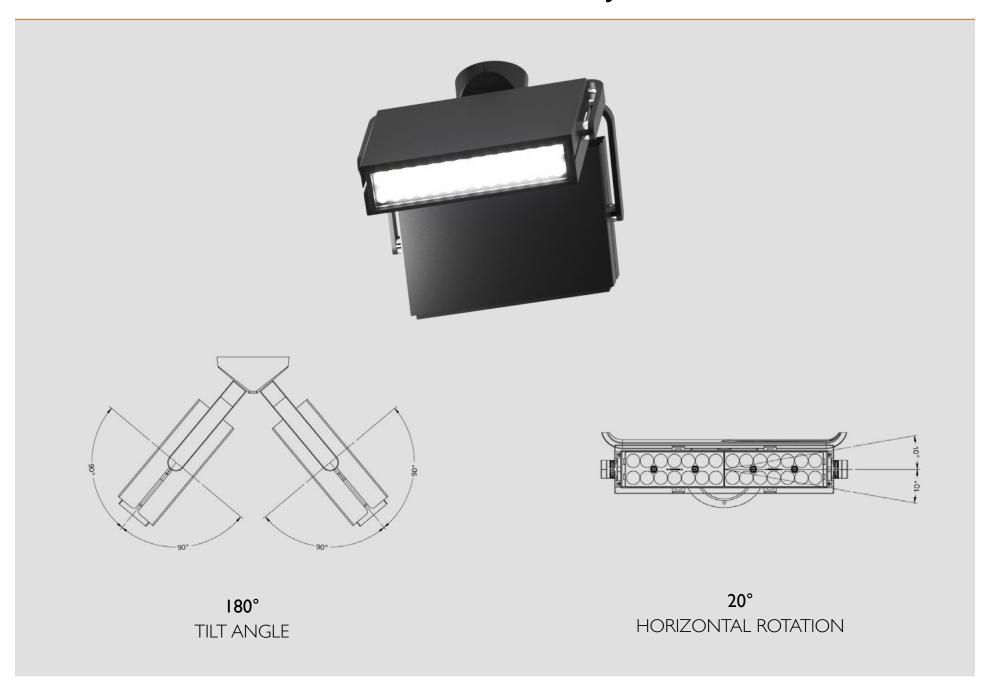
#### MATREX **SINGLE SURFACE**




#### MATREX **DUAL SURFACE**



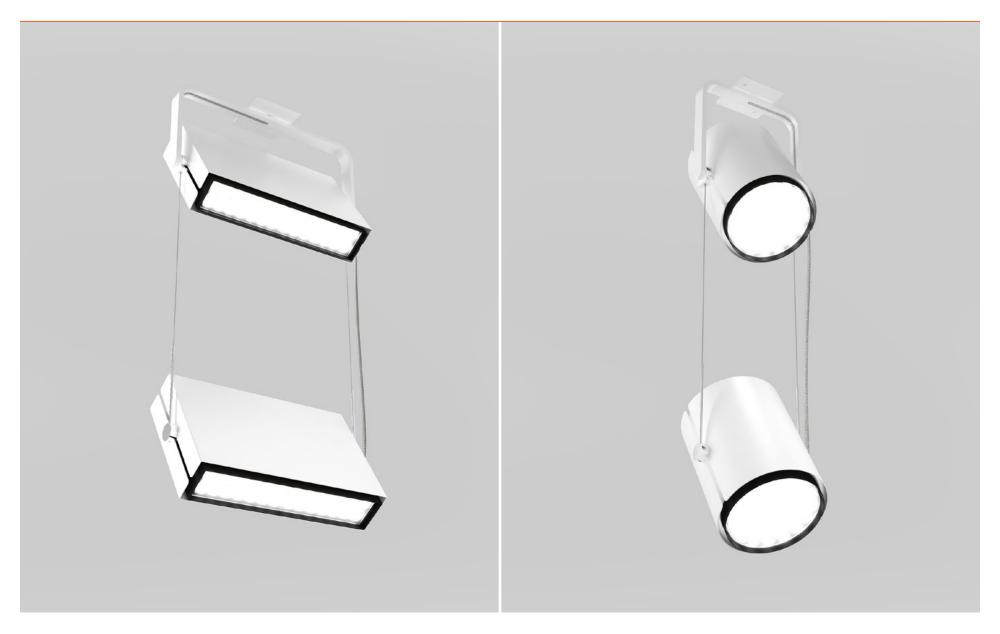
### MATREX DUAL SURFACE **ADJUSTABILITY**



#### MATREX **DUAL SURFACE**



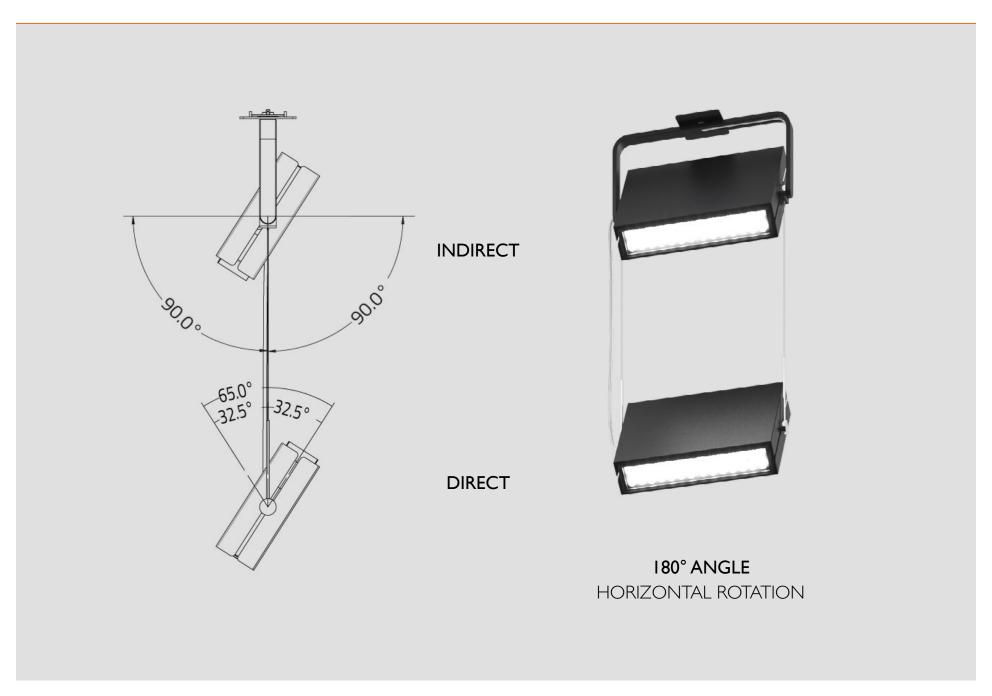
### MATREX **TWIST**



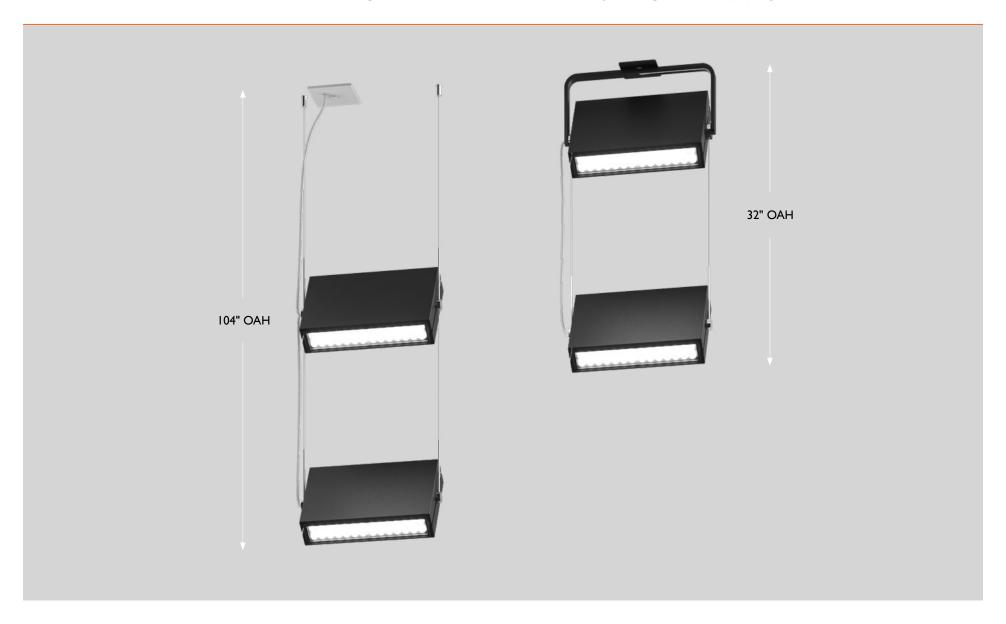
MATREX **DUAL TWIST** 

MATREX RD DUALTWIST

#### MATREX TWIST **TILT ANGLE**



#### MATREX DUAL PENDANT **VS** DUALTWIST



MATREX **DUAL PENDANT**MATREX **DUAL TWIST** 

#### MATREX DUAL PENDANT **VS** DUALTWIST




MATREX **DUAL PENDANT** 

MATREX **DUAL TWIST** 

#### MATREX **CLUSTER**



#### MATREX **CLUSTER**



MATREX CLUSTER - 2 HEADS

MATREX CLUSTER - 4 HEADS

#### MATREX FINISHES



AVAILABLE IN **EIGHT** FINISHES


Beta-Calco with a About company history dating back to 1941, Beta-Calco is a North American lighting manufacturer that has championed producing luminaires with a European design flare, utilizing the most recently developed light sources.

Our craftsmanship produces the highest quality luminaires where aesthetic design and technical performance complement and enhance the environments in which our products are featured.

In close partnership with architects, lighting designers and engineers, we have established ourselves as one of the key suppliers of architectural and decorative commercial lighting in the markets we serve.

betacalco.com

sales@betacalco.com





MATREX









