

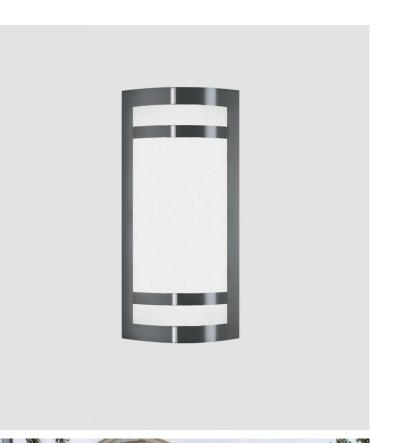
Project Name: Fixture Type:

Fixture Code: Quantities:











A facade light with a curved acrylic diffuser and stainless steel frame provides excellent general illumination for high-traffic pedestrian areas. Alternative finishes include Black, Bronze Metallic, and Silver Metallic.

GENERAL SPECIFICATION

Cover

Stainless steel.

Finish

Various as listed.

Remote Emergency

Emergency option provides a 1.5 hour (3 hours for EU) emergency lighting facility. The remote system includes the inverter module, NiCad batteries and a remote wall/ceiling LED charge indicator and test switch (NA only) Maximum distance between wall/ceiling plate and luminaire is 4.5m/15′. Test switch fits a single gang box (not supplied).

Delivered Lumens

Delivered lumens & LPW based on 3000K (min 80 CRI).

MOUNTING & OPTICS







General Diffuse

Main body

Steel and cast aluminium. Body retained by stainless steel screws.

Diffuser

Opal acrylic.

Drivers

HPF, electronic, 120/277V (EU-240V), 0-10V, equal to or less than 10% dimming standard.

Minimum Starting Temperature

-25°C.

HOW TO ORDER

A. LUMINAIRE

 17" Height, 16W, 501 lms 26" Height, 16W, 1117 lms 26" Height, 28W, 1927 lms 50" Height, 28W, 1928 lms

312267 50" Height, 56W, 3755 lms

B. CCT

30 3000K (min 80 CRI) 35 3500K (min 80 CRI) 40 4000K (min 80 CRI)

C. FINISH

BL Black Metallic Textured MS Silver Metallic Textured **BM** Bronze Metallic Textured SS Stainless Steel

D. OPTIONS

RE Remote Emergency System (max distance 25ft, 120/277V)

Dimming is not available when using RE (Remote Emergency)

TECHNICAL DATA

LUMINAIRE

Power (LED) 16W 16W 28W 28W 56W Delivered Ims 501 1117 1927 1928 3755 LPW 32 73 71 71 69 Height (A) 17" 26" 26" 50" 50" Width (P) 11" 12" 12" 12" 12" 12"	Code	312103	312261	312263	312265	312267	
LPW 32 73 71 71 69 Height (A) 17" 26" 26" 50" 50"	Power (LED)	16W	16W	28W	28W	56W	
Height (A) 17" 26" 26" 50" 50"	Delivered Ims	501	1117	1927	1928	3755	
	LPW	32	73	71	71	69	
Mid+b (D) 11" 12" 12" 12" 12"	Height (A)	17"	26"	26"	50"	50"	
width(b) 11 12 12 12 12 12	Width (B)	11"	12"	12"	12"	12"	

FINISH









Black Metallic Textured Silver Metallic Textured Bronze Metallic Textured

Stainless Steel

APPROVALS













DIMENSIONAL DIAGRAMS

